# Mission Fed FAQs

# **Mobile Banking**

Members on the move, we've got you covered with a Mobile Banking app for iOS and Android. It's safe, secure and available at **no charge!** 

Using the same login as Mission Fed Online Banking, you'll have access to:

- √ Account balances
- ✓ Transaction history
- √ Transfers
- **✓** Mobile Deposit
- ✓ Bill Pay
- ✓ Mission Rewards
- ✓ Quick Apply

- **✓** Card Alerts
- √ Card Lock or Unlock
- √ eDocuments
- ✓ Branch & ATM locations
- ✓ Graphs of account history
- ✓ Fingerprint/Biometric login
- ✓ Quick Balance view



#### How do I access it?

To install the app, search your device's app store for "Mission Federal" or click the logo below to go to the store for your device.

Android



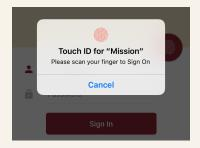
iOS



# How do I sign in?

To sign in, use your Mission Fed **Online Banking** username and password. If you aren't already enrolled in Online Banking, visit <u>MissionFed.com</u> and choose the "Enroll Now" link in the Online Banking sign in box.

You'll also have the option to sign in using your fingerprint or biometrics on supported devices.



#### How does it work?

#### View Balances and Transactions

After you sign in, the app will show your accounts and loans. Tap on the account to see your transaction history and any pending charges. You can tap on individual charges to get more details about the transaction.





#### **Quick Access Button**

At the bottom right of the accounts screens is a Quick Access button so you can easily jump to other tasks, like transfers or Mobile Deposits.





# Mission Fed FAQs

### What features are included?

#### **Navigation**

From the main screens, tap the menu icon in the top right to access the navigation options.



#### **eDocuments**

Access your online account statements, notices, annual Credit Card summaries and tax forms.



#### **Transfers**

Choose the accounts you'd like to transfer funds from and to, and enter the amount.



#### Bill Pay

Once you enroll in Bill Pay via Online Banking, you'll be able to see your billers here, add new ones and make payments. Use Online Banking to edit an existing bill or contact.



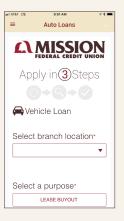
#### Mobile Deposit

Choose the account you'd like to make the deposit into, enter the amount and take photos of the front and back of the check.



#### Quick Apply

Apply for a loan and we'll pre-fill your contact info and save you time. Quick Apply is available for Auto Loans, Credit Cards and Personal Loans.



# Mission Fed FAQs

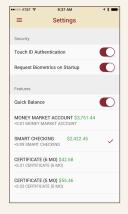
#### Card Alerts

Set text alerts for all ATM, Debit, and Credit Card transactions, or just for Spend Limit, International, and Online/Phone/Mail.



#### Settings

Enable fingerprint/biometric login and Quick Balance options to make your Mobile Banking experience even more convenient.



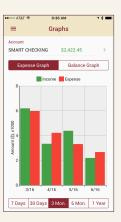
#### Card Lock or Unlock

Lock a card that has been stolen, misplaced, or is not being used. Most new transactions, including purchases and ATM activity, will be blocked. Some previously authorized recurring payments may not be blocked while your card is locked.



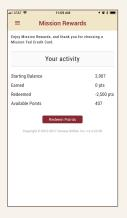
### Graphs

Use these helpful charts to track your spending and saving.



#### Mission Rewards

Check your points balances, browse redemption options and redeem your points.



# What else can we help you with?

### Forgot your password?

You can reset your password in Mission Fed Online Banking or give us a call at 858.524.2850 or 800.500.6328.

## Can I give you feedback?

Please use the app store rating and review features to let us know what you think, or send an email to <a href="mailto:membercare@missionfed.com">membercare@missionfed.com</a> with your thoughts. We'd love to hear from you!

Wireless data rates may apply. All trademarks are properties of their respective owners.

Insured by NCUA

4/19

